CORPORATE PRESENTATION PT SINAR EKA SELARAS TBK

S

1Q24 RESULT UPDATE



BUSINESS OVERVIEW

Bringing a world-class active lifestyle product portfolio









01|SMART

Focus on technology-based related products such as accessories, internet of things ("IoT"), and supporting ecosystem.



02 ACTIVE

Focus on outdoor and sports activity products including outdoor equipment, running shoes, and many more.



03 | LIFESTYLE

Focus on lifestyle related products including fashion apparel, sneakers, and many more.



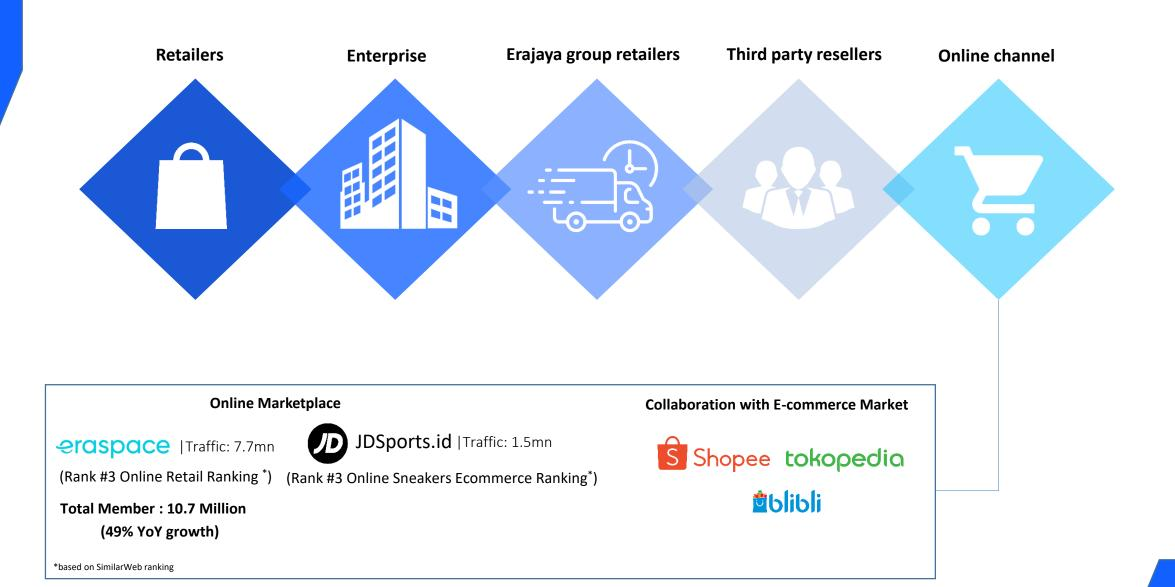
Growing retail network to establish strong presence



We opened 13 new stores throughout first quarter of 2024

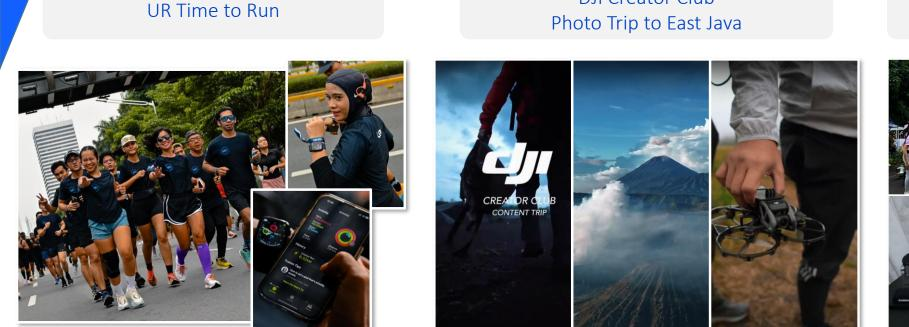






On ground activation with communities to uplift customers experience





UR Run activity with apple watch experience, joined by 50 participants

DJI photo trip and product experience combines education, to explore the capabilities of DJI products while capturing stunning visuals in iconic locations.

DJI Creator Club

Garmin Run – Woman Series



Garmin organized running event for Run Club and public, joined by 200 participants.

Establishing long-term value with stakeholders through sustainability



Social Donation in the month of Ramadan 1445 H







We have covered the ESG Baseline for social donation and stakeholder relation.

Result: Involved more than 20 UR communities, incl. UR Content Creator & UR Sport

Beach clean-ups at Kelan Beach, Bali





We have covered the ESG Baseline for waste management, paper and plastic management, and stakeholder relation.

Result: Collected 15 trash bags of organic and inorganic waste.



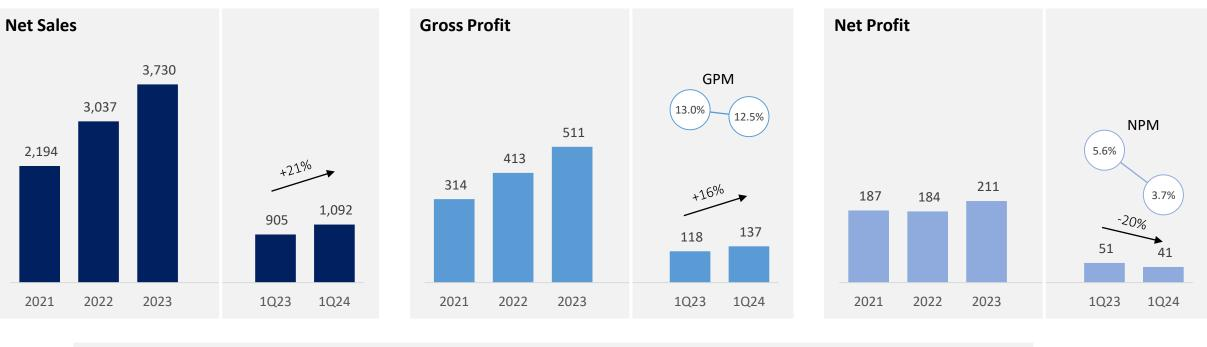
The state of the s

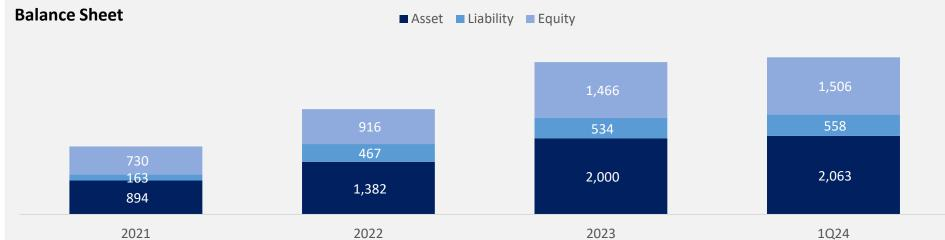
FINANCIAL OVERVIEW

Financial highlights – 1Q24



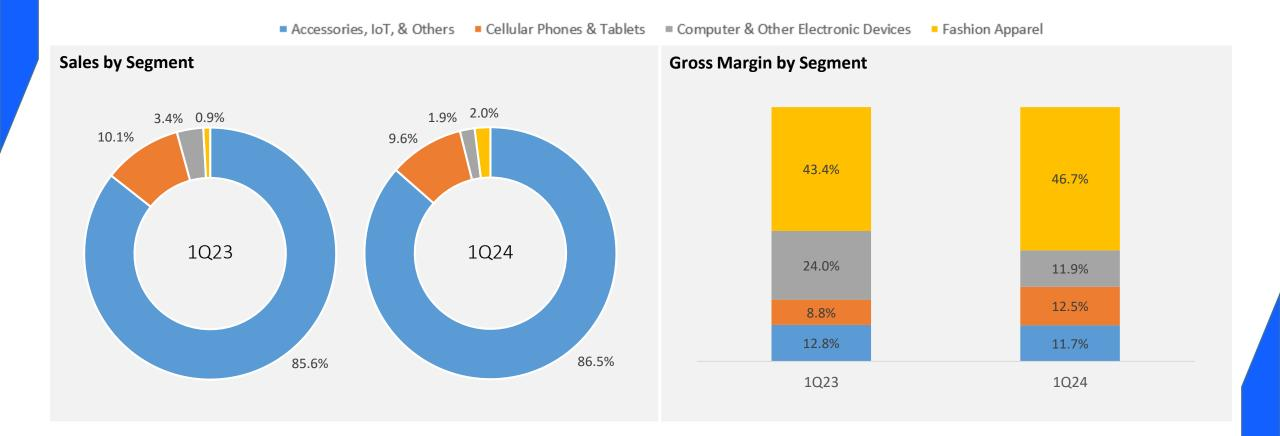
(in IDR Bn)





Detail sales breakdown – 1Q24





Key ratios



	1Q 2023	1Q 2024
Net Working Capital (IDR Billion)	670.4	1,101.2
Inventories (IDR Billion)	667.5	643.1
Net Working Capital/Net Sales (%)*	18.5%	25.2%
ROCE (%)*	26.0%	12.1%
*annualized		
Average Inventory Days	71 Days	59 Days
Average Trade Receivable Days	16 Days	29 Days
Average Trade Payable Days	29 Days	31 Days
Cash Conversion Cycle	58 Days	57 Days





THANK YOU